CGA LICENCED PREMISES

© 2024 CACI Limited and all other applicable third party notices (CGA) can be found at www.caci.co.uk/copyrightnotices.pdf

Area:	Blue Boar, Poole, BH15 1NE (1 Mile contour)
Base:	Great Britain

Year: 2023

Licence Type	Profile	Per 1000 Pop (Area)	Per 1000 Pop (Base)	Index	0	100	200
Pubs & Full On	33	195.9	81.7	240			
Proprietary Club	1	5.9	7.3	81			
Registered Club	10	59.4	28.2	211			
Restaurant	17	100.9	32.1	314			
Residential	0	0.0	2.7	0			

Name	Description	License Type	Owner Name	Postcode
Amity Club	Independent Free	Registered Club	Independent Free	BH15 1NQ
Poole Harbour Yacht Club	Independent Free	Registered Club	Independent Free	BH15 4AQ
Shah Of Persia	Marston's	Pubs & Full On	Marston's	BH15 2HS
Cockleshell	*Other Small Retail Groups	Pubs & Full On	*Other Small Retail Groups	BH15 1QD
George Hotel	Marston's	Pubs & Full On	Marston's	BH15 1DY
St Tropez	Independent Free	Restaurant	Independent Free	BH15 1AB
Ginalis	Independent Free	Restaurant	Independent Free	BH15 1AH
Kings Head Hotel	Hall & Woodhouse	Pubs & Full On	Hall & Woodhouse	BH15 1BP
Antelope Hotel	Greene King	Pubs & Full On	Greene King	BH15 1BP
Sun Restaurant	Independent Free	Restaurant	Independent Free	BH15 1BP
Thai Restaurant	Independent Free	Restaurant	Independent Free	BH15 1BP
Quay Spice	Independent Free	Restaurant	Independent Free	BH15 1BT
Tandoori Nights	Independent Free	Restaurant	Independent Free	BH15 1BT
Brewhouse	Independent Free	Pubs & Full On	Independent Free	BH15 1DA
Nusara	Independent Free	Restaurant	Independent Free	BH15 1BT
Butler And Hops	Unknown	Pubs & Full On	Unknown	BH15 1DB
Pi Pizza	*Other Small Retail Groups	Restaurant	*Other Small Retail Groups	BH15 1BW
Poole Amateur Rowing Club	Independent Free	Registered Club	Independent Free	BH15 1JD
Thistle Hotel	GLH Hotels Management UK Ltd	Pubs & Full On	GLH Hotels Management UK Ltd	BH15 1HD
Portsmouth Hoy Hotel	Hall & Woodhouse	Pubs & Full On	Hall & Woodhouse	BH15 1HJ
Lord Nelson	Hall & Woodhouse	Pubs & Full On	Hall & Woodhouse	BH15 1HJ
Poole Arms	Stonegate Pub Company	Pubs & Full On	Stonegate Pub Company	BH15 1HJ
Jolly Sailor	Greene King	Pubs & Full On	Greene King	BH15 1HJ
Oriel Cafe	Independent Free	Restaurant	Independent Free	BH15 1HJ
Slug and Lettuce	Stonegate Pub Company	Pubs & Full On	Stonegate Pub Company	BH15 1AB
King Charles	Stonegate Pub Company	Pubs & Full On	Stonegate Pub Company	BH15 1JN
Hotel Du Vin	Malmaison & Hotel du Vin	Pubs & Full On	Malmaison & Hotel du Vin	BH15 1JN
Rope And Anchor	Wadworth & Co Ltd	Pubs & Full On	Wadworth & Co Limited	BH15 1JW
Quay	Wetherspoons GB	Pubs & Full On	Wetherspoons GB	BH15 1HJ
Queen Mary	*Other Small Retail Groups	Pubs & Full On	*Other Small Retail Groups	BH15 1LD
Crown Hotel	Independent Free	Pubs & Full On	Independent Free	BH15 1NB
Blue Boar	Fuller Smith & Turner	Pubs & Full On	Fuller Smith & Turner	BH15 1NE
Angel	Admiral Taverns Ltd	Pubs & Full On	Admiral Taverns Ltd	BH15 1NF
Brewhouse And Kitchen	Brewhouse and Kitchen	Pubs & Full On	Brewhouse and Kitchen	BH15 1NZ
Foundry Arms	Marston's	Pubs & Full On	Marston's	BH15 1QG
Holes Bay Inn	Whitbread	Pubs & Full On	Whitbread	BH15 2BD
Lighthouse	Independent Free	Pubs & Full On	Independent Free	BH15 1UG
Poole Stadium	Independent Free	Proprietary Club	Independent Free	BH15 2BP
Poole Centenary Hall And Club	Independent Free	Registered Club	Independent Free	BH15 2BU
Poole Yacht Club	Independent Free	Registered Club	Independent Free	BH15 4AP
Hamworthy Liberal Club	Independent Free	Registered Club	Independent Free	BH15 4AZ
Broadstone Cricket Club	Independent Free	Registered Club	Independent Free	BH15 1TR
Guildhall Tavern	Independent Free	Restaurant	Independent Free	BH15 1NB
Da Vinci Restaurant	Independent Free	Restaurant	Independent Free	BH15 1HJ
La Lupa	Independent Free	Restaurant	Independent Free	BH15 1HJ
Bar Custom & Custom House Restaura	•	Pubs & Full On Pubs & Full On	Independent Free	BH15 1HP
Lord Wimborne Express By Holiday Inn	Wetherspoons GB	Pubs & Full On Pubs & Full On	Wetherspoons GB	BH15 1QD
Tatnum Tandoori	Atlas Hotels	Restaurant	Atlas Hotels	BH15 1RZ
	Independent Free Independent Free		Independent Free	BH15 2HG
Hamworthy United Football Club	•	Registered Club	Independent Free	BH15 4BF
Rancho Steakhouse Poole Town Football Club	Independent Free Independent Free	Restaurant Registered Club	Independent Free Independent Free	BH15 1HU BH15 3JR
Premier Inn	Whitbread Hotels	Pubs & Full On	Whitbread	BH15 3JR BH15 2BD
				51115 200

Powered by InSite



CGA LICENCED PREMISES

© 2024 CACI Limited and all other applicable third party notices (CGA) can be found at www.caci.co.uk/copyrightnotices.pdf

Area:	Blue Boar, Poole, BH15 1NE (1 Mile contour)
Base:	Great Britain
Year:	2023

Licence Type	Profile	Per 1000 Pop (Area)	Per 1000 Pop (Base)	Index	0	100	200
Pubs & Full On	33	195.9	81.7	240			
Proprietary Club	1	5.9	7.3	81			
Registered Club	10	59.4	28.2	211			
Restaurant	17	100.9	32.1	314			
Residential	0	0.0	2.7	0			

Name	Description	License Type	Owner Name	Postcode
Italian Gossip	Independent Free	Restaurant	Independent Free	BH15 1HH
Royal National Lifeboat College	Independent Free	Registered Club	Independent Free	BH15 1HZ
Drift Micro Bar	Independent Free	Pubs & Full On	Independent Free	BH15 1HU
Lakeside Fish And Chips	Independent Free	Restaurant	Independent Free	BH15 1LS
Cockleshell Public House	Independent Free	Pubs & Full On	Independent Free	BH15 1RR
Travelodge	Dubai International Capital	Pubs & Full On	Dubai International Capital	BH15 1LS
Delfino Lounge	Loungers	Pubs & Full On	Loungers	BH15 1ER
Rockfish	Rockfish	Restaurant	Rockfish	BH15 1HJ





MAP OF AREA

© 2024 CACI Limited and all other applicable third party notices (CGA) can be found at www.caci.co.uk/copyrightnotices.pdf Source: OS Open Data 2018





Page 3 of 11 10/06/2024



acorn

© 2024 CACI Limited and all other applicable third party notices (Acorn) can be found at www.caci.co.uk/copyrightnotices.pdf

CATEGORY	GROUP	ТҮРЕ	МАР	WHAT IS ACORN?

ACORN CATEGORY PROFILE - HOUSEHOLDS

Area: Blue Boar, Poole, BH15 1NE (1 Mile contour)

- Base: Great Britain
- Year: 2023

Acorn Cat	egory D	escription	Area Profile	% for Area	% for Base	Index 0	100	200
0	1	Affluent Achievers	674	8.7	22.1	39		
0	2	Rising Prosperity	1,186	15.2	10.2	150		
0	3	Comfortable Communities	2,763	35.5	26.5	134		
0	4	Financially Stretched	859	11.0	23.7	47		
Ō	5	Urban Adversity	2,237	28.7	17.2	167		
0	6	Not Private Households	72	0.9	0.3	269		
Ø	Graph	'n						

7,791

Total households

Acorn Category Pen Portrait







acorn

© 2024 CACI Limited and all other applicable third party notices (Acorn) can be found at www.caci.co.uk/copyrightnotices.pdf

CATEGORY	GROUP	Түре	МАР	WHAT IS ACORN?

ACORN GROUP PROFILE - HOUSEHOLDS

Area: Blue Boar, Poole, BH15 1NE (1 Mile contour)

Base: Great Britain

Year: 2023

Group Description		Area Profile	% for Area	% for Base	Index 0	100	
1. Affluent Achievers							
1.A Lavish Lifest	les	0	0.0	1.1	0		
1.B Executive W	ealth	150	1.9	11.3	17		
1.C Mature Mor	ey	524	6.7	9.6	70		
2. Rising Prosperity							
2.D City Sophisti	cates	10	0.1	3.8	3		
2.E Career Clim	ers	1,176	15.1	6.4	237		
3. Comfortable Comm	nities						
3.F Countryside	Communities	81	1.0	5.7	18		
3.G Successful S	iburbs	649	8.3	6.0	140		
3.H Steady Neig	bourhoods	441	5.7	7.4	76		
3.I Comfortable	Seniors	630	8.1	2.9	283		
3.J Starting Out		962	12.3	4.6	271		
4. Financially Stretched							
4.K Student Life		58	0.7	2.5	30		
4.L Modest Mea	ns	257	3.3	8.0	41		
4.M Striving Fam	lies	89	1.1	7.4	15		
4.N Poorer Pens	oners	455	5.8	5.8	101		
5. Urban Adversity							
5.0 Young Hards	hip	867	11.1	6.3	178		
5.P Struggling Es	tates	26	0.3	5.7	6		
5.Q Difficult Circ	Imstances	1,344	17.3	5.2	329		
6. Not Private Househo	lds						
6.R Not Private	louseholds	72	0.9	0.3	269		

Acorn Group Pen Portrait

P Struggling Estates

Large, low income families surviving with benefits. These are low income families living on traditional urban estates where most will rent their homes from the council or housing association.



6.5%

3.4M



acorn

CATEGORY	GRO	DUP	ТҮРЕ		МАР			WHAT IS ACOF	RN?
ACORN TYPE PRO	FILE - HOU	SEHOLDS		@ 2024 CAPI 11-14- 1	nd all other acciliant t	a third parts*'	s (Acom) '	e found at www.caci.co.u	k/convrightnoti
Area: Blue Boar, Poole, BH15	1NE (1 Mile contou	r)		© 2024 CACI Limited a	nd all other applicable	e third party notice	s (Acorn) can b		
Base: Great Britain Year: 2023									Index Frofile %
Acorn Type Description				Area Profile	% for Area	% for Base	Index	0 100	_
1. Affluent Achievers									
1.A Lavish Lifestyles	1.A.1 Exclusive er 1.A.2 Metropoliti 1.A.3 Large house	an money		0 0 0	0.0 0.0 0.0	0.1 0.1 0.9	0 0 0		
1.B Executive Wealth	1.B.4 Asset rich f	amilies		73	0.9	2.6	35		
		untryside commuters comfortable families ofessionals		0 36 41	0.0 0.5 0.5	2.5 2.2 0.9	0 21 62		
1.C Mature Money	1.B.8 Prosperous	suburban families ge of towners		0 0	0.0 0.0	1.5 1.6	0 0		
1.C Wature Woney	1.C.10 Better-off v 1.C.11 Settled sub	urbia, older people		0 55	0.0 0.7	3.1 2.8	0 25		
2. Rising Prosperity	1.C.12 Retired and 1.C.13 Upmarket of			226 243	2.9 3.1	2.5 1.3	118 241		
2.D City Sophisticates	2.D.14 Townhouse	e cosmopolitans ofessionals in smaller flats			0.1 0.0	0.7 1.5	18 0		
	2.D.15 Founger pro 2.D.16 Metropoliti 2.D.17 Socialising	an professionals		0 0 0	0.0 0.0 0.0	0.7 1.0	0		
2.E Career Climbers		en young families uyers in small, modern hoi ropolitan areas	mes	64 1,112 0	0.8 14.3 0.0	2.0 3.4 1.0	42 421 0	_	
3. Comfortable Communities 3.F Countryside Communities									
		cottages les and families in rural are upiers in small towns and v		0 0 81	0.0 0.0 1.0	1.5 1.0 3.2	0 0 32		
3.G Successful Suburbs		ly-off families in modern ho ily homes, multi-ethnic are		494 0	6.3 0.0	2.7 0.8	235 0		
3.H Steady Neighbourhoods	3.G.26 Semi-profe	ssional families, owner occ emis, conventional attitud	upied neighbourhoods	155 34	2.0 0.4	2.4 3.5	82 13		
	3.H.28 Owner occi	upied terraces, average inc suburbs, older families		57 350	0.7 4.5	1.6 2.3	46 192		
3.1 Comfortable Seniors		le, neat and tidy neighbou les in purpose-built accom		14 616	0.2 7.9	2.4 0.5	8 1,628		
3.J Starting Out		amilies in terraces, young c uses and starter homes	hildren	637 325	8.2 4.2	2.2 2.4	380 174		
4. Financially Stretched 4.K Student Life	A K 24 Chudent flat	te en dikelle eftersåder er		-	0.7	0.2	400		
	4.K.35 Term-time	ts and halls of residence terraces oung people in flats and te	nements	52 0 6	0.7 0.0 0.1	0.3 0.2 1.9	199 0 4		
4.L Modest Means		ats in suburban areas d workers in traditional nei	ghbourhoods	195 62	2.5 0.8	1.4 2.6	173 30		
4.M Striving Families		er occupied terraces ancy terraces, culturally div	verse family areas	0 0	0.0 0.0	2.9 1.0	0 0		
	4.M.41 Labouring s 4.M.42 Struggling y	oung families in post-war	terraces	16 25	0.2 0.3	1.6 1.6	13 20		
4.N Poorer Pensioners	4.M.44 Post-war es	right-to-buy estates states, limited means		31 17	0.4 0.2	2.0 2.2	20 10		
	4.N.46 Elderly peo	in social housing, semis an ple in social rented flats e older people in smaller se		15 217 83	0.2 2.8 1.1	0.8 1.0 2.2	24 270 48		
5. Urban Adversity		and singles in social rented		140	1.8	1.7	105		
5.0 Young Hardship	5.0.50 Struggling y	lies in low cost private flat: ounger people in mixed te	nure	492 375	6.3 4.8	2.2 1.8	289 267		
5.P Struggling Estates	5.O.51 Young peop	ole in small, low cost terrac	es	0	0.0	2.3	0		
	5.P.53 Low income 5.P.54 Multi-ethni	e terraces ic, purpose-built estates		0 0	0.0 0.0	0.8 1.0	0 0		
5.Q Difficult Circumstances		nd ethnically diverse in flat e large families in social rei		0 16	0.0 0.2	0.7 1.6	0 13		
	5.Q.58 Singles and	ed flats, families and single young families, some rece reas and high-rise flats		691 9 644	8.9 0.1 8.3	1.5 1.8 2.0	588 7 420		
6. Not Private Households 6.R Not Private Households	6.R.60 Active com	munal population		50	0.6	0.1	1,080		
	6.R.61 Inactive co	mmunal population eas without resident popu	lation	22 0	0.3 0	0.3	99 0		•
	Total house	eholds		7,791					



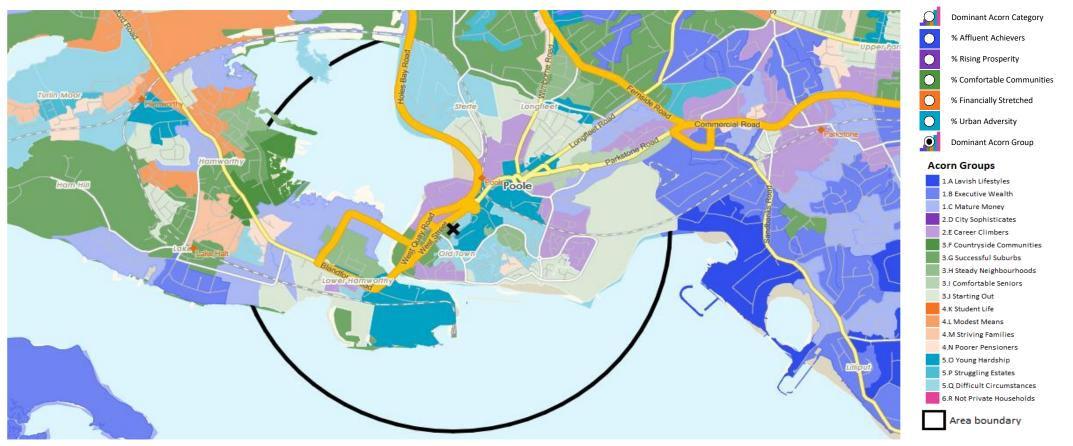


DOMINANT ACORN GROUP - HOUSEHOLDS

Area: Blue Boar, Poole, BH15 1NE (1 Mile contour)

© 2024 CACI Limited and all other applicable third party notices (Acorn) can be found at www.caci.co.uk/copyrightnotices.pdf

Source: OS Open Data 2018

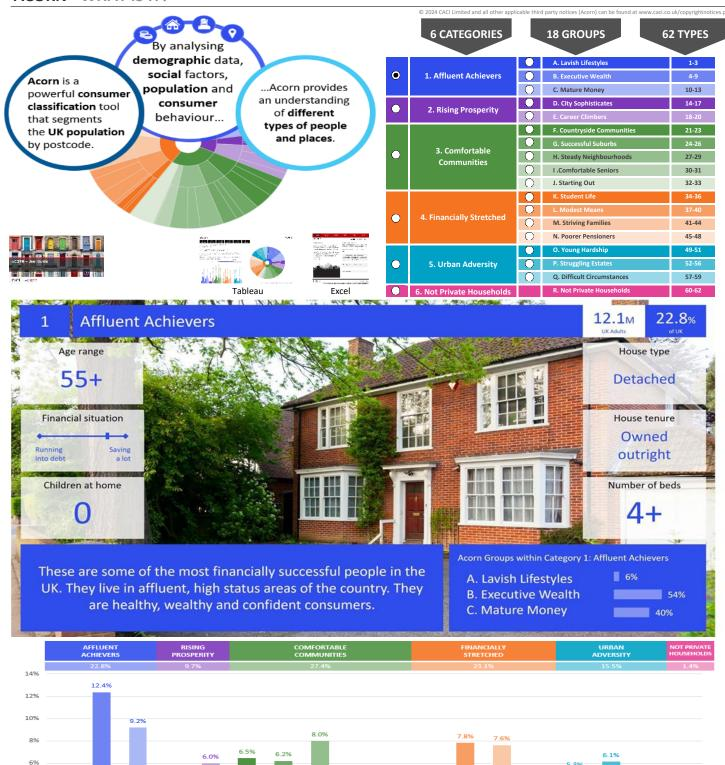


CACI

acorn

CATEGORY GROUP TYPE MAP WHAT IS ACORN?		CATEGORY	GROUP	ТҮРЕ	МАР	WHAT IS ACORN?
--	--	----------	-------	------	-----	----------------

ACORN - WHAT IS IT?



Powered by InSite www.caci.co.uk

20000

3.6 GSEC

4%

Page 8 of 11 10/06/2024

United Kingdom

4.3%

4 19

6.P. Not

4.5%

A.M. Stillingfra

A.L. Modest Me



MAP OF AREA

© 2024 CACI Limited and all other applicable third party notices can be found at www.caci.co.uk/copyrightnotices.pdf Source: OS Open Data 2018



Area: Blue Boar, Poole, BH15 1NE (1 Mile contour)



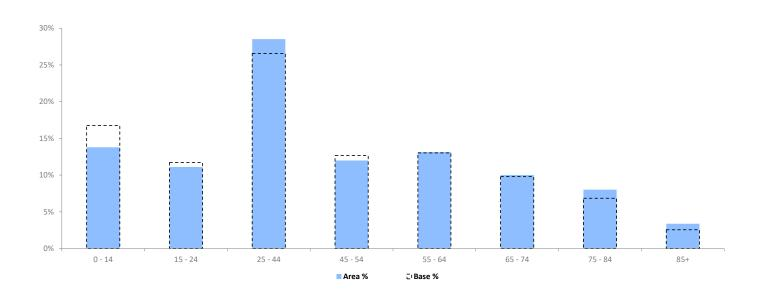


POPULATION PROJECTIONS

© 2024 CACI Limited and all other applicable third party notices (Population Estimates and Projections) can be found at www.caci.co.uk/copyrightnotices.pdf

Area:	Blue Boar, Poole, BH15 1NE (1 Mile contour)
Base:	Great Britain
Year:	2023

	Area Profile	Area %	Base %	Index av=100	0 100	200
0 - 14	2,324	13.8	16.8	82		
15 - 24	1,871	11.1	11.7	95		
25 - 44	4,805	28.5	26.6	107		
45 - 54	2,020	12.0	12.7	95		
55 - 64	2,214	13.1	13.0	101		
65 - 74	1,690	10.0	9.8	102		
75 - 84	1,352	8.0	6.9	117		
85+	569	3.4	2.6	132		
Total population	16,845					







EXPENDITURE

© 2024 CACI Limited and all other applicable third party notices (COICOP Expenditure) can be found at www.caci.co.uk/copyrightnotices.pdf

Area:	Blue Boar, Poole, BH15 1NE (1 Mile contour)
Base:	Great Britain
Year:	2023

EXPENDITURE ESTIMATES PER WEEK

	Area Spend	Area spend per hhs	Base spend per hhs	Index av=100	0	100	200
COICOP Categories							
1. Food & non-alcoholic beverages	£473,300	£62.03	£66.95	93			
2. Alcoholic beverages, tobacco and narcotics	£206,500	£27.06	£28.12	96			
3. Clothing & Footwear	£136,153	£17.84	£22.40	80			
4. Housing, water, electricity, gas and other fuels	£750,654	£98.38	£107.19	92			
5. Furnishings, equipment and routine maintenance	£222,514	£29.16	£36.85	79			
6. Health	£92,125	£12.07	£13.48	90			
7. Transport	£890,003	£116.65	£134.74	87			
8. Communication	£110,425	£14.47	£15.74	92			
9. Recreation & Culture	£396,154	£51.92	£64.16	81			
10. Education	£111,109	£14.56	£22.26	65			
11. Restaurants & Hotels	£440,359	£57.71	£67.11	86			
12. Miscellaneous goods and services	£774,863	£101.55	£109.86	92			
Total Expenditure	£4,604,160	£603.43	£688.85	88			

Expenditure calculated for RF Centres includes weighted residential, worker and tourist spend; for RF catchments it includes weighted residential spend only. For all other catchments it includes residential, online and domestic tourist spend (all spend originating from these areas).

The figures are calculated from data from the Living Costs and Family (LCF) survey conducted by the Office for National Statistics. The analyses in this report are carried out by CACI and those who carried out the original collection and analysis of the data bear no responsibility for their further analysis or interpretation. The spend figures are based on current prices for the year stated at the top of the report. The Classification of Individual Consumption by Purpose (COICOP) is published by the UN Statistics Division to provide an international standard for the reporting of expenditure. Totals are controlled to national figures supplied by ONS Consumer Trends.