

CGA LICENCED PREMISES

© 2024 CACI Limited and all other applicable third party notices (CGA) can be found at www.caci.co.uk/copyrightnotices.pdf

Area: P00707_Griffin Inn, Wrexham, LL12 OER (1 N Base: Great Britain

Year: 2023

Licence Type	Profile	Per 1000 Pop (Area)	Per 1000 Pop (Base)	Index	0	100	200
Pubs & Full On	4	201.4	81.7	247			
Proprietary Club	0	0.0	7.3	0			
Registered Club	0	0.0	28.2	0			
Restaurant	1	50.4	32.1	157			
Residential	0	0.0	2.7	0			

Name	Description	License Type	Owner Name	Postcode
Rossett Hall Hotel	Independent Free	Pubs & Full On	Independent Free	LL12 ODE
Nags Head	Stonegate Pub Company	Pubs & Full On	Stonegate Pub Company	LL12 0DN
Griffin Inn	Admiral Taverns Ltd	Pubs & Full On	Admiral Taverns Ltd	LL12 OER
Golden Lion	Hydes Anvil	Pubs & Full On	Star Pubs & Bars	LL12 OHN
Oscars	Independent Free	Restaurant	Independent Free	LL12 ODE





MAP OF AREA



© 2024 CACI Limited and all other applicable third party notices (CGA) can be found at www.caci.co.uk/copyrightnotices.pdf Source: OS Open Data 2018





acorn

© 2024 CACI Limited and all other applicable third party notices (Acorn) can be found at www.caci.co.uk/copyrightnotices.pdf

	CATEGORY	GROUP	ТҮРЕ	МАР	WHAT IS ACORN?
--	----------	-------	------	-----	----------------

ACORN CATEGORY PROFILE - HOUSEHOLDS

Area:	P00707_	_Griffin Inn	, Wrexham,	LL12 0ER	(1 Mile contour)

- Base: Great Britain
- Year: 2023

Acorn Cat	egory D	escription	Area Profile	% for Area	% for Base	Index 0	100	200
0	1	Affluent Achievers	570	67.1	22.1	304		
\circ	2	Rising Prosperity	0	0.0	10.2	0		
0	3	Comfortable Communities	121	14.3	26.5	54		
0	4	Financially Stretched	158	18.6	23.7	79		
Ō	5	Urban Adversity	0	0.0	17.2	0		
Ō	6	Not Private Households	0	0.0	0.3	0		
Ø	Graph	1						

849

Total households

Acorn Category Pen Portrait







acorn

© 2024 CACI Limited and all other applicable third party notices (Acorn) can be found at www.caci.co.uk/copyrightnotices.pdf

CATEGORY	GROUP	Түре	МАР	WHAT IS ACORN?

ACORN GROUP PROFILE - HOUSEHOLDS

- Area: P00707_Griffin Inn, Wrexham, LL12 0ER (1 Mile contour)
- Base: Great Britain
- Year: 2023

n Group Des	scription	Area Profile	% for Area	% for Base	Index 0	100	200
1. Afflue	nt Achievers						
1.A	Lavish Lifestyles	18	2.1	1.1	193		
1.B	Executive Wealth	355	41.8	11.3	369		
1.C	Mature Money	197	23.2	9.6	240		
2. Rising	Prosperity						
2.D	City Sophisticates	0	0.0	3.8	0		
2.E	Career Climbers	0	0.0	6.4	0		
3. Comfo	rtable Communities						
3.F	Countryside Communities	103	12.1	5.7	212		
3.G	Successful Suburbs	8	0.9	6.0	16		
3.H	Steady Neighbourhoods	0	0.0	7.4	0		
3.1	Comfortable Seniors	10	1.2	2.9	41		
3.J	Starting Out	0	0.0	4.6	0		
4. Financ	ially Stretched						
4.K	Student Life	0	0.0	2.5	0		
4.L	Modest Means	42	4.9	8.0	62		
4.M	Striving Families	50	5.9	7.4	79		
4.N	Poorer Pensioners	66	7.8	5.8	135		
5. Urban	Adversity						
5.0	Young Hardship	0	0.0	6.3	0		
5.P	Struggling Estates	0	0.0	5.7	0		
5.Q	Difficult Circumstances	0	0.0	5.2	0		
6. Not Pr	ivate Households						
6.R	Not Private Households	0	0.0	0.3	0		
Total h	ouseholds	849					

Acorn Group Pen Portrait

F Countryside Communities

Older people with leisure interests reflecting rural locations. These are areas of the lowest population densities in the country, ranging from remote farming areas to smaller villages and housing on the outskirts of smaller towns.

ORE DEMOGRAPH	HICS			BRAN	IDS				
Age range	Children at home	-		SHOPPING	LAKELAND		HIL Spocsar	vars	Clarks
55-74	0			LEISURE	0	NEI	to)	CAFE
House tenure	Family structure			WEBSITES				~	
Owned outright	Couple				ebay	Su Ma	iney M&		슯 GOV.UK
Number of beds	House type	114	(AL	DIGIT	- Charles				
4	Detached	1 martine		ATTITU	l worry about	()	pping online makes		he ease of using cha
and the second	1 marshall		54	(R and	online security	500	my life easier		ts to get answers
MUT AND	AND .	hall -	and the second	11×	62 %	\square	62%	Ô	26%
					UK avorago: 59%		UK average: 62%		UK everage:28%
FINANCIAL PROFILI				TOP BE	HAVIOURS				
Household incor	me % Dis ndoe UK	posable income	Financial sit		Research sportswear	Ē	Buy domestic	_+	Wait until tech become
	/a 51 9 ge: £46k Average: 4		Running Into debt	Saving a lot	or equipment online	Ĺ	appliances online	ŦŦŦ	cheaper before purchasing

6.4%

3.4м

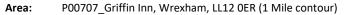


acorn

CATEGORY		GROUP	ТҮРЕ			МАР			WHAT IS A	CORN?
ACORN TYPE PRO	FILE	- HOUSEHOLDS								
Area: P00707_Griffin Inn, Wr		L12 OER (1 Mile contour)		© 2024 CAC	I Limited and a	ll other applicable	hird party notices	(Acorn) can bi	e found at www.cac Sort by:	.co.uk/copyrightnotices.po
Base: Great Britain Year: 2023									1	Pofile %
Acorn Type Description				Area Pr	ofile % 1	for Area %	for Base	Index	0	100 200
1. Affluent Achievers 1.A Lavish Lifestyles	1.A.1	Exclusive enclaves			0	0.0	0.1	0		_
1.B Executive Wealth	1.A.2 1.A.3	Metropolitan money Large house luxury			0 18	0.0 2.1	0.1 0.9	0 247		
	1.B.4 1.B.5 1.B.6 1.B.7 1.B.8	Asset rich families Wealthy countryside commuters Financially comfortable families Affluent professionals Prosperous suburban families			204 96 0 0 0	24.0 11.3 0.0 0.0 0.0	2.6 2.5 2.2 0.9 1.5	909 458 0 0 0		
1.C Mature Money	1.B.9	Well-off edge of towners			55	6.5 19.7	1.6	403		
2. Rising Prosperity	1.C.12	Better-off villagers Settled suburbia, older people Retired and empty nesters Upmarket downsizers			167 0 15 15	0.0 1.8 1.8	3.1 2.8 2.5 1.3	639 0 72 137		-
2.D City Sophisticates		Townhouse cosmopolitans			0	0.0	0.7	0		
2.E Career Climbers	2.D.16	Younger professionals in smaller Metropolitan professionals Socialising young renters	flats		0 0 0	0.0 0.0 0.0	1.5 0.7 1.0	0 0 0		
	2.E.19	Career driven young families First time buyers in small, modern Mixed metropolitan areas	n homes	_	0 0 0	0.0 0.0 0.0	2.0 3.4 1.0	0 0 0		
3. Comfortable Communities 3.F Countryside Communities	3.F.21	Farms and cottages			33	3.9	1.5	256		
3.G Successful Suburbs	3.F.22 3.F.23	Older couples and families in rura Owner occupiers in small towns a	and villages		0 70	0.0 8.2	1.0 3.2	0 257		
3.H Steady Neighbourhoods	3.G.25	Comfortably-off families in mode Larger family homes, multi-ethnic Semi-professional families, owne	c areas		0 0 8	0.0 0.0 0.9	2.7 0.8 2.4	0 0 39		
3.1 Comfortable Seniors	3.H.28	Suburban semis, conventional att Owner occupied terraces, averag Established suburbs, older familie	e income		0 0 0	0.0 0.0 0.0	3.5 1.6 2.3	0 0 0		
3.J Starting Out	3.I.30 3.I.31	Older people, neat and tidy neigh Elderly singles in purpose-built ac	commodation		10 0	1.2 0.0	2.4 0.5	50 0	_	
4. Financially Stretched	3.J.32 3.J.33	Educated families in terraces, you Smaller houses and starter home			0 0	0.0 0.0	2.2 2.4	0 0		
4.K Student Life		Student flats and halls of resident	ce		0	0.0	0.3	0		
4.L Modest Means	4.K.35 4.K.36 4.L.37	Term-time terraces Educated young people in flats ar Low cost flats in suburban areas	nd tenements		0 0 0	0.0 0.0 0.0	0.2 1.9 1.4	0 0 0		
	4.L.38 4.L.39				42 0 0	4.9 0.0 0.0	2.6 2.9 1.0	188 0 0		
4.M Striving Families	4.M.42 4.M.43	Labouring semi-rural estates Struggling young families in post- Families in right-to-buy estates	war terraces		50 0 0	5.9 0.0 0.0	1.6 1.6 2.0	369 0 0		_
4.N Poorer Pensioners	4.N.45 4.N.46	Post-war estates, limited means Pensioners in social housing, sem Elderly people in social rented fla	ts		0 0 0	0.0 0.0 0.0	2.2 0.8 1.0	0 0 0		
5. Urban Adversity	4.N.47 4.N.48	Low income older people in smal Pensioners and singles in social re	ented flats		66 0	7.8 0.0	2.2 1.7	348 0		
5.0 Young Hardship	5.0.50	Young families in low cost private Struggling younger people in mixe Young people in small, low cost te	ed tenure		0 0 0	0.0 0.0 0.0	2.2 1.8 2.3	0 0 0		
5.P Struggling Estates	5.P.52 5.P.53		erraced housing		0 0 0	0.0 0.0 0.0	1.6 0.8 1.0	0 0 0		
5.Q Difficult Circumstances	5.P.55 5.P.56	Deprived and ethnically diverse in Low income large families in socia	n flats al rented semis		0 0	0.0 0.0	0.7 1.6	0 0		
6. Not Private Households	5.Q.58	Social rented flats, families and si Singles and young families, some Deprived areas and high-rise flats	receiving benefits		0 0 0	0.0 0.0 0.0	1.5 1.8 2.0	0 0 0		
6.R Not Private Households	6.R.61	Active communal population Inactive communal population Business areas without resident p	population	-	0 0 0	0.0 0.0 0	0.1 0.3 0	0 0 0		
		Total households			849		-	·		



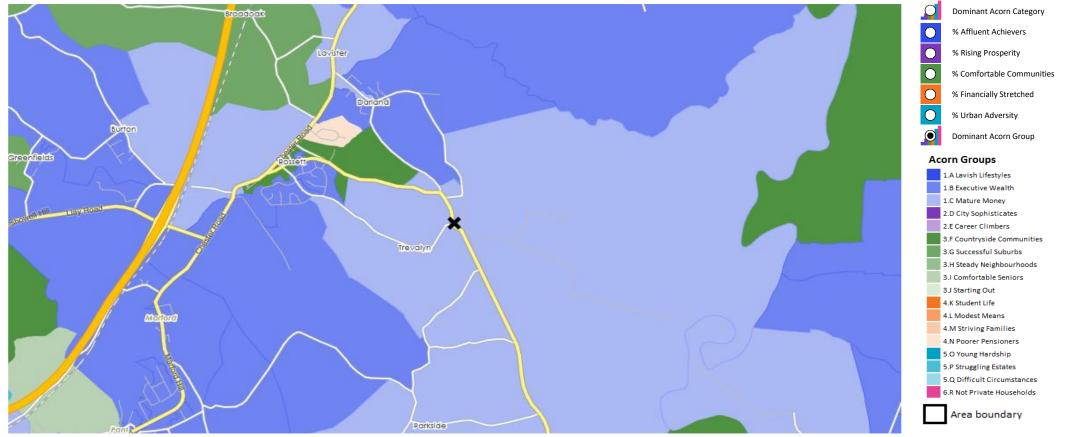




© 2024 CACI Limited and all other applicable third party notices (Acorn) can be found at www.caci.co.uk/copyrightnotices.pdf





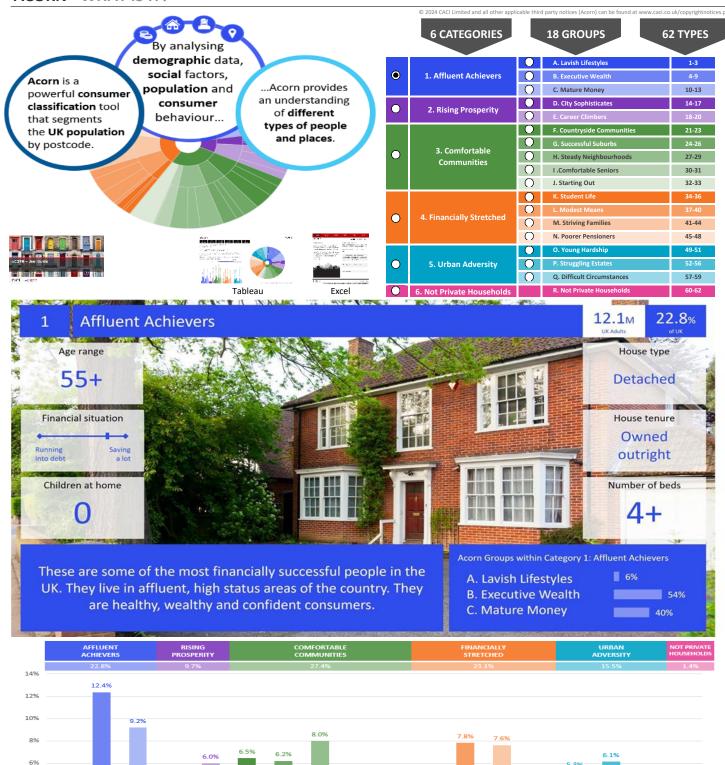


CACI

acorn

	CATEGORY	GROUP	ТҮРЕ	МАР	WHAT IS ACORN?
--	----------	-------	------	-----	----------------

ACORN - WHAT IS IT?



4%

Page 7 of 8 26/02/2024

United Kingdom

3.0 GVS

4.3%

4 19

6.P. Not

4.5%

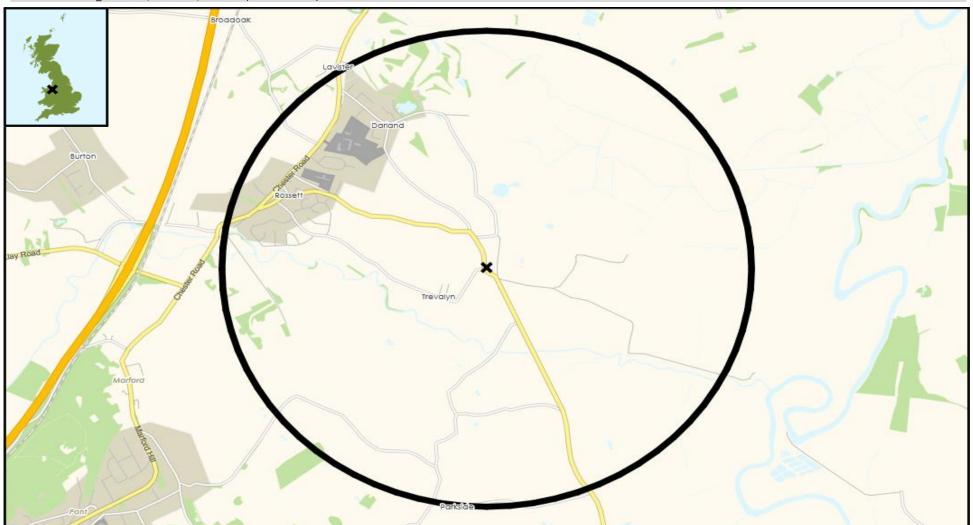
A.M. Stivingers

A.L. Modest Me



MAP OF AREA

© 2024 CACI Limited and all other applicable third party notices can be found at www.caci.co.uk/copyrightnotices.pdf Source: OS Open Data 2018



Area: P00707_Griffin Inn, Wrexham, LL12 OER (1 Mile contour)

